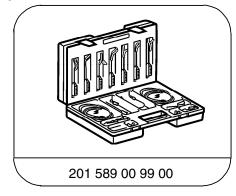
14.4 Heated seats (HS) Model 163

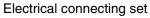
## **Electrical Test Program – Preparation for Test**

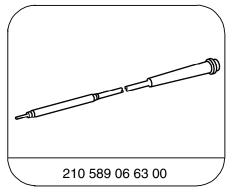
## **Preparation for Test:**

- 1. Review 20, 22, 23
- 2. Review components location: see GF91.30-P-3002-02GH
- 3. Review connector layout, see 23/9,
- 3. Fuses OK,
- 4. Battery voltage 11 14 V,
- 5. Convenience feature (CF) functional, see GF72.29-P-2002GH

## **Special Tools**







Adapter cable

## **Electrical wiring diagrams:**

Electrical Troubleshooting Manual, Model 163, (available in Work Shop Information System [WIS] only)

Test equipment; See MBUSA Standard Service Equipment Program

Description	Brand, model, etc.
Digital multimeter	Fluke models 23, 77 III, 83, 85, 87