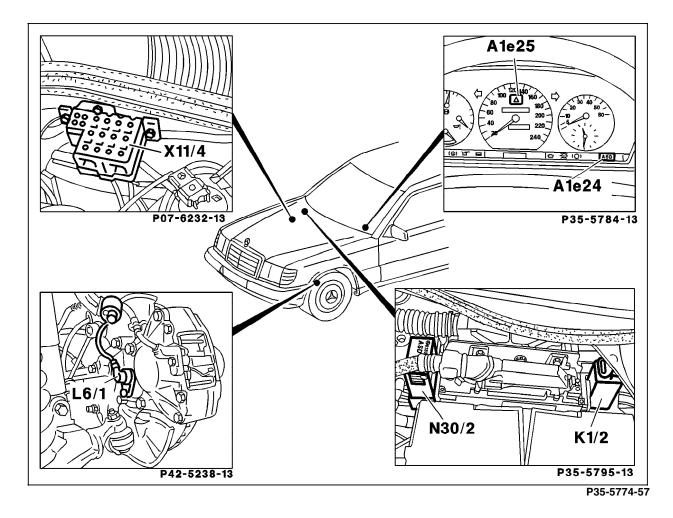
Electrical Components in Engine Compartment and in Instrument Cluster Model 124



A1e24	ASD malfunction indicator lamp
A1e25	ASD function indicator lamp
L6/1	Left front axle vehicle speed sensor
L6/2	Right front axle vehicle speed sensor
K1/2	Overvoltage protection relay module
	(87E/87L/30a, 9-pole)
N30/2	ASD control module
X11/4	Data link connector, 16-pole (DTC readout)

Electrical Components in Right Rear Chassis, Rear Axle and Passenger Compartment Model 124

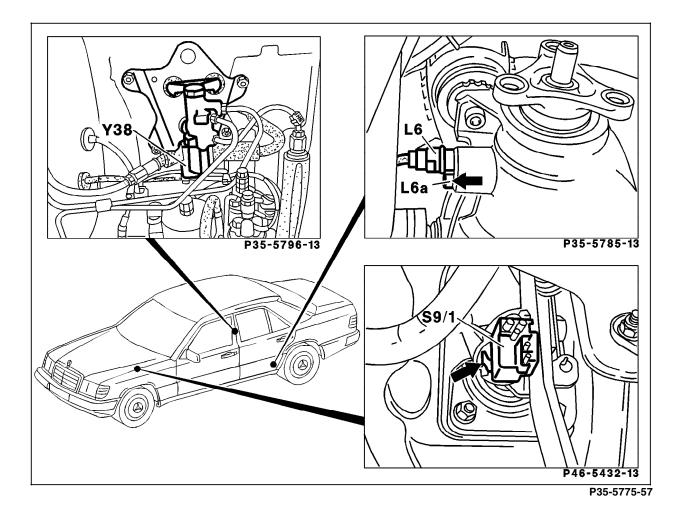
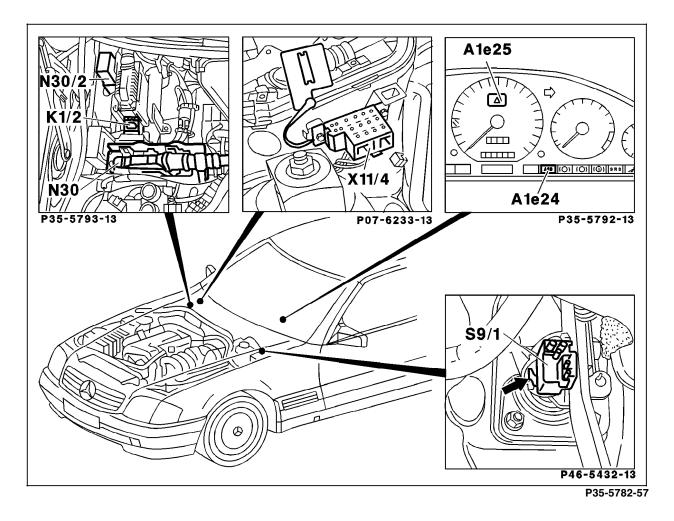


Figure 2

L6	Rear axle vehicle speed sensor
S9/1	Stop lamp switch (4-pole)

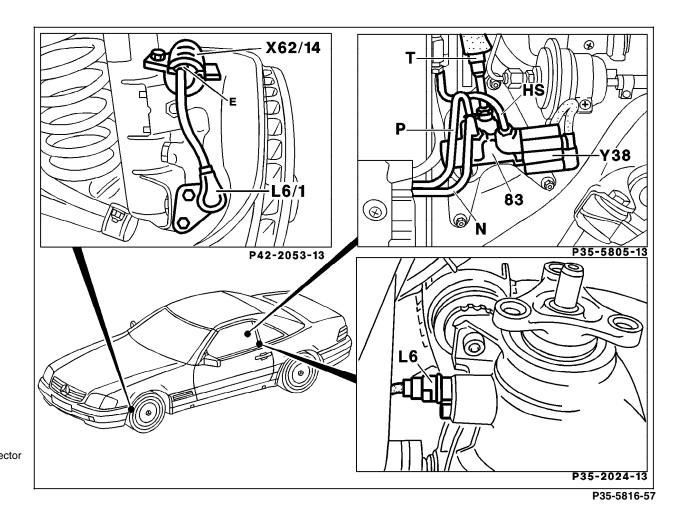
Y38 ASD valve

Electrical Components in Engine Compartment, and Passenger Compartment Model 129



A1e24	ASD malfunction lamp
A1e25	ASD function indicator lamp
K1/2	Overvoltage protection relay module
	(87E/87L/30a, 9-pole)
N30	ABS control module
N30/2	ASD control module
S91	Stop lamp switch (4-pole)
X11/4	Data link connector, 16-pole or 38-pole
	(DTC readout)

Electrical Components in Right Rear Chassis, on Front and Rear Axles Model 129 shown



L6	Rear axle vehicle speed sensor
L6/1	Left front axle speed sensor
L6/2	Right front axle speed sensor
	(mirror image of left shown)
X62/14	Left front wheel vehicle speed sensor connect
	(axle spindle)
Y38	ASD valve

Electrical Components in Engine Compartment and Passenger Compartment Model 201

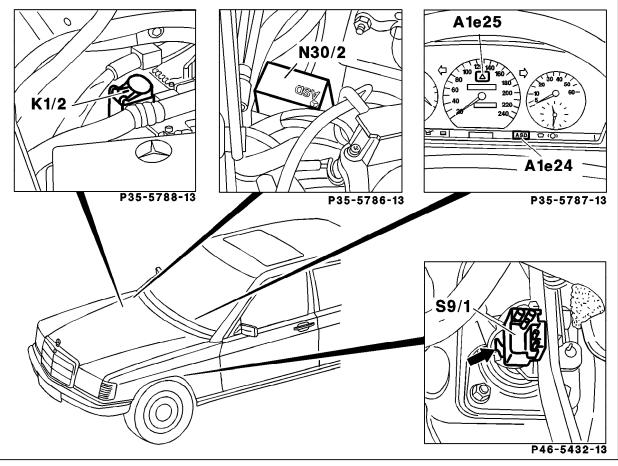
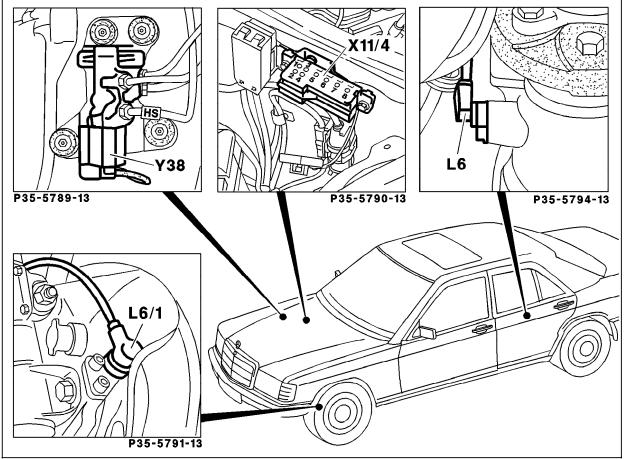


Figure	5
--------	---

A1e24	ASD malfunction indicator lamp
A1e25	ASD function indicator lamp
K1/2	Overvoltage protection relay module
	(87E/87L/30a, 9-pole)
N30/2	ASD control module

S91 Stop lamp switch (4-pole)

Electrical Components in Engine Compartment, Front and Rear axle and ASD Valve Location Model 201



L6	Rear axle speed sensor
L6/1	Left front wheel speed sensor
L6/2	Right front wheel speed sensor
	(mirror image of left shown)
X11/4	Data link connector, (DTC readout)
Y38	ASD valve

P35-5777-57

Electrical Components in Engine Compartment, Front Axle and Right Front Foot Well Model 202

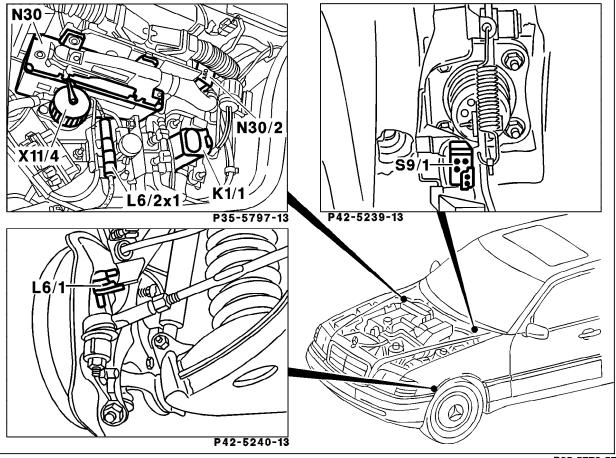
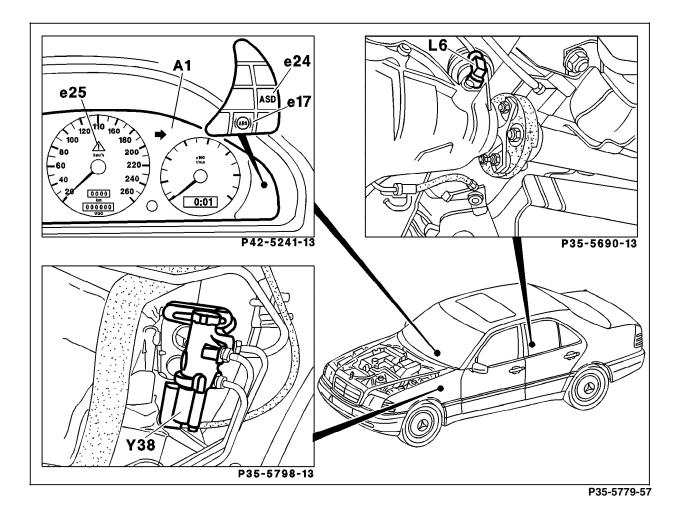


Figure 7

L6/1	Left front wheel speed sensor
L6/2	Right front wheel speed sensor
L6/2x1	Right front wheel speed sensor connector
K1/1	Overvoltage protection relay module
	(87E/87L/30a, 9-pole)
N30	ABS control module
N30/2	ASD control module
S91	Stop lamp switch (4-pole)
X11/4	Data link connector, 38-pole (DTC readout)

P35-5778-57

Electrical Components in Instrument Cluster and ASD Valve Layout Model 202



A1	Instrument cluster
A1e17	ABS malfunction indicator lamp
A1e24	ASD malfunction indicator lamp
A1e25	ASD function indicator lamp
L6	Rear axle vehicle speed sensor
Y38	ASD valve