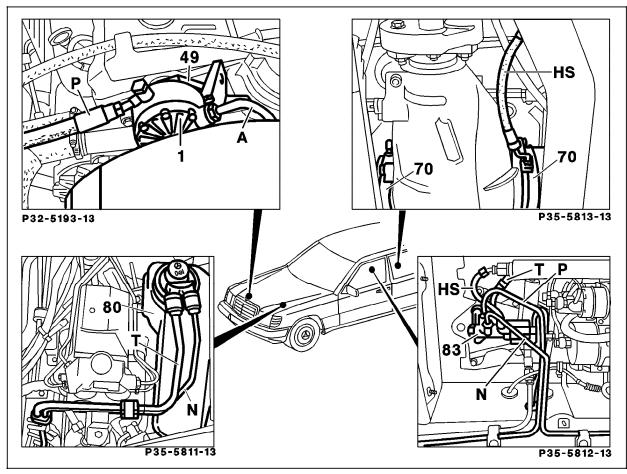
Hydraulic Components Locations Model 124 with engine 602

Figure 1

1 Hydraulic oil pump (camshaft driven) 70 Ring cylinder Oil reservoir 80 Hydraulic unit without pressure reservoir 83 Suction line-from oil reservoir to pressure pump Α HS Pressure line from hydraulic unit to ring cylinder Return line - hydraulic unit to oil reservoir Without leveling function: Return line - hydraulic unit to oil reservoir With leveling function:

Return line - leveling valve to oil reservoir

Pressure line - pressure pump to hydraulic unit



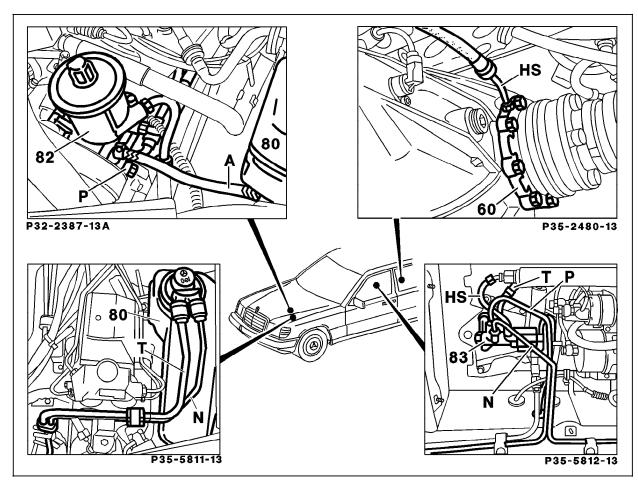
P35-5817-57

Hydraulic Components Locations Model 124 with engines 104, 602.962

Figure 2

60	Bearing cover plate with ring cylinder (M104)
80	Hydraulic oil reservoir
82	Hydraulic tandem pump
83	Hydraulic unit without pressure reservoir
Α	Suction line - oil reservoir to pressure pump
HS	Pressure line - hydraulic unit to ring cylinder
T	Return line - hydraulic unit to oil reservoir
N	Without leveling function:
	Return line - hydraulic unit to oil reservoir
	With leveing function:
	Return line - leveling valve to oil reservoir

Pressure line - pressure pump to hydraulic unit

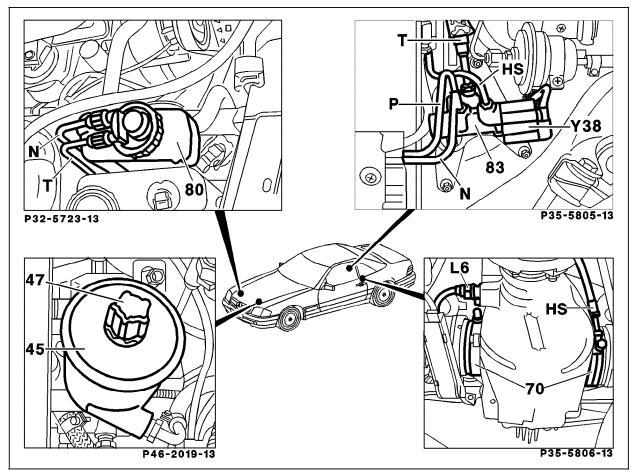


P35-5818-57

Hydraulic Components Locations Model 129.061

Figure 3

Tandem pump
Ring cylinder
Oil reservoir
Hydraulic unit without pressure reservoir
Rear axle vehicle speed sensor
ASD valve
Pressure line - hydraulic unit to ring cylinder
Return line - hydraulic unit to oil reservoir
Without leveling function:
Return line - hydraulic unit to oil reservoir
With leveing function:
Return line - leveling valve to oil reservoir
Pressure line - pressure pump to hydraulic unit

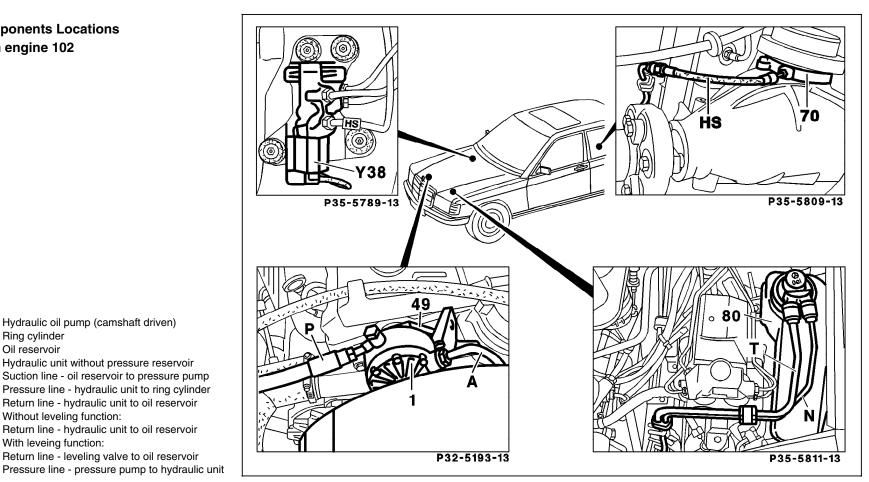


P35-5819-57

Hydraulic Components Locations Model 201 with engine 102

Figure 4

1	Hydraulic oil pump (camshaft driven)
70	Ring cylinder
80	Oil reservoir
83	Hydraulic unit without pressure reservoir
Α	Suction line - oil reservoir to pressure pump
HS	Pressure line - hydraulic unit to ring cylinder
T	Return line - hydraulic unit to oil reservoir
N	Without leveling function:
	Return line - hydraulic unit to oil reservoir
	With leveing function:
	Return line - leveling valve to oil reservoir

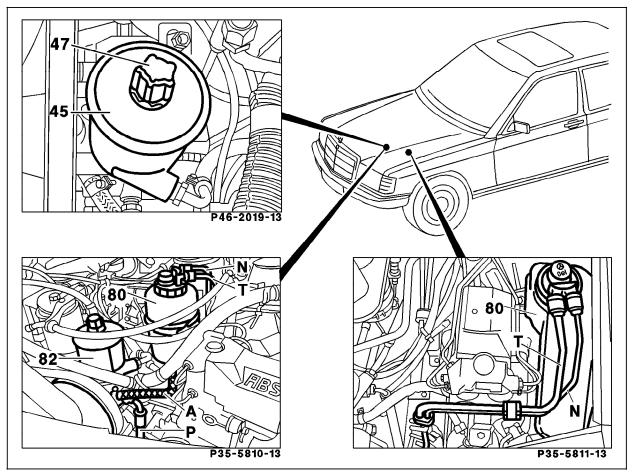


P35-5820-57

Hydraulic Components Locations Model 201 with engine 103

Figure 5

45 Tandem pump
80 Oil reservoir
A Suction line - oil reservoir to pressure pump
T Return line - hydraulic unit to oil reservoir
N Without leveling function:
Return line - hydraulic unit to oil reservoir
With leveling function:
Return line - leveling valve to oil reservoir
P Pressure line - pressure pump to hydraulic unit

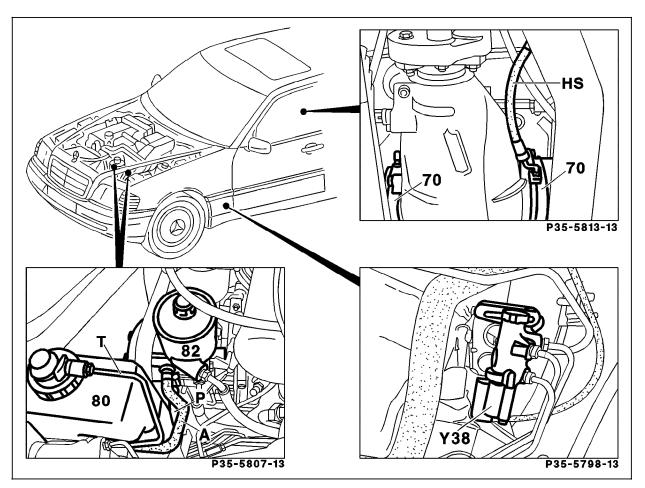


P35-5821-57

Hydraulic Components Locations Model 202

Figure 6

-	
70	Ring cylinder
80	Oil reservoir
82	Tandem pump
83	Hydraulic unit without pressure reservoir
Α	Suction line - oil reservoir to pressure pump
HS	Pressure line - hydraulic unit to ring cylinder
T	Return line - hydraulic unit to oil reservoir
N	Without leveling function:
	Return line - hydraulic unit to oil reservoir
	With leveing function:
	Return line - leveling valve to oil reservoir
Р	Pressure line - pressure pump to hydraulic unit



P35-5822-57